





GS2220 Series 10/28/50-port GbE L2+ Managed Switch

Zyxel's new generation of Layer 2+ Switch GS2220 Series are fully featured Layer 2 Gigabit access switches designed to meet converged data, video and voice networking needs. This latest series' eye-catching new look comes in 10-, 28-, and 50-port models with a combination of PoE and non-PoE. On top of the fully manageable L2 features set comes with the state-of-art Zyxel NebulaFlex Pro technology for cloud manageability.

Benefits

Agile traffic control for converged networking applications

The GS2220 Series has a rich Layer 2 feature set that can shape the traffic for diverse VoIP, video conference and IPTV deployments. Advanced traffic control features of the GS2220 Series such as L2 multicast, IGMP snooping, Multicast VLAN Registration (MVR) provide hotels, businesses, and educational institutions greater agility and more effective traffic management for the converged applications of today.

Dedicated networked AV mode

The standard switch interface includes an abundance of generic networking features to address wide variety of applications, making it a challenge for traditional AV system integrators to setup an IP-based network that needs to run Audio and Video services. The tailor-made networked AV mode begins with an intuitive wizard that prompts for high level requirement for network infrastructure, follow up with AI-intelligent to apply all the necessary details to setup a professional AVoIP system. With the intuitive graphical status overview of the key AV network elements such as IGMP and IP information, accompany with condensed function menu help you manage and monitor the system with ease.

Datasheet GS2220 Series



NebulaFlex Pro allows users to switch between standalone management and intuitive Nebula cloud managed mode with 1-Year Pro Pack bundled



Tailor-made Networked AV mode brings efficiency to professional AVoIP networking setups and monitoring services

8

L2 multicast, IGMP snooping, MVR and voice VLAN for convergence



High power budget of 375 W (28HP/52HP) and 180 W (10HP) within its compact case design simplifying rack installation



Smart fan and fanless designs offer near silent operations in both desktop and rack-mount environment



Check real-time status intuitively by cloud and PoE LED indicators



Experience whisper-silent operations

The GS2220 Series includes fanless and built-in smart fan models. The smart fan is designed to automatically adjust speeds based on the device temperature, offering near silence while the GS2220 Series is in operation. Ideal for your office environment no matter if it's on the desktop or mounted on a rack.

Power your devices with efficiency and energy-saving

The GS2220 Series PoE switches support 802.3at PoE Plus standards to offer 30-watt per port along with maximum 375-watt high-power budget to meet the needs from power-hungry devices. The intelligent consumption mode allows delivery of only the actual power required by devices connected to the switch for better business ROI. The PoE scheduling feature supplies power to devices only during working hours, saving energy and money while preventing improper use of business network resources. The user-friendly PoE consumption indicator located on the front panel and Web GUI provides real-time power utilization.

NebulaFlex Pro – simply manage it your way!

The NebulaFlex Pro provides extended flexibility, especially for those who hesitate to step up for cloud networking. You can switch easily between Cloud Managed with a 1-Year Pro Pack License Bundled or Standalone Management. The NebulaFlex Pro even allows you to change your mind at any time without additional cost while protecting previous investments on wired technology. You can have the privilege to use advanced features with professional pack for one year upon registration on Nebula; these features include advanced IGMP technology, comprehensive IPTV reports that provide insights to channel usage information, network analytics alert to optimize network performance along with more upcoming new features on NCC and its App.

* Please refer to the following feature sets for the detail cloud support features.



Model List

GS2220-10

8-port GbE L2+ Switch with GbE Uplink

• 8 x GbE PoE RJ-45 ports

• 2 x GbE combo ports

GS2220-28

24-port GbE L2+ Switch with GbE Uplink



- 24 x GbE RJ-45 ports
- 4 x GbE combo ports

GS2220-50 48-port GbE L2+ Switch with GbE Uplink



- 44 x GbE RJ-45 ports
- 4 x GbE combo ports
- 2 x GbE SFP slots

Application Diagram

GS2220-10HP

8-port GbE L2+ PoE Switch with GbE Uplink

- 8 x GbE PoE RJ-45 ports
- 2 x GbE combo ports
- PoE power budget: 180 W


GS2220-28HP 24-port GbE L2+ PoE Switch with GbE Uplink

	: فتقفقهم	

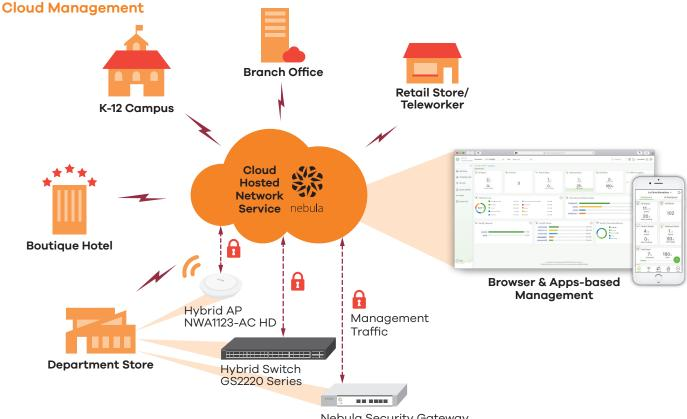
- 24 x GbE PoE RJ-45 ports
- 4 x GbE combo ports
- PoE power budget: 375 W

GS2220-50HP

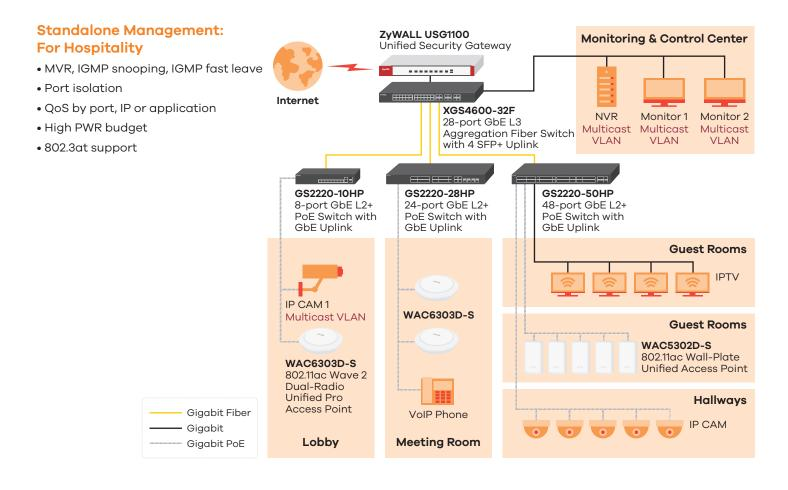
48-port GbE L2+ PoE Switch with GbE Uplink



- 48 x GbE PoE RJ-45 ports
- 4 x GbE combo ports
- 2 x GbE SFP slots
- PoE power budget: 375 W

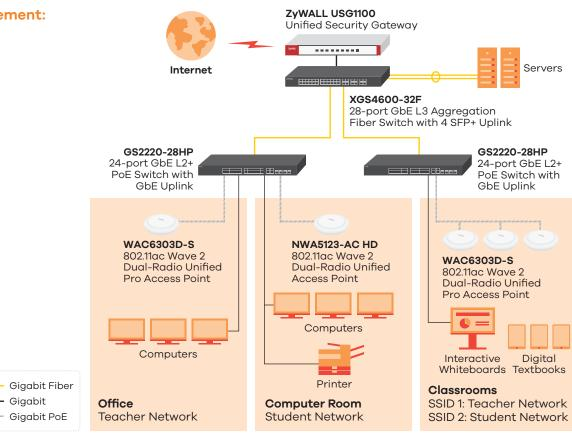


Nebula Security Gateway



Standalone Management: For Education

- Loop guard
- CPU protection
- IP source guard
- IPv6 Management



Specifications

MODEL		GS2220-10	GS2220-10HP	GS2220-28	GS2220-28HP	GS2220-50	GS2220-50HP
Model Product no	nme	8-port GbE	8-port GbE	24-port GbE	24-port GbE	48-port GbE	48-port GbE
FIGUUCCIA		L2+ Switch	L2+ PoE	L2+ Switch	L2+ PoE	L2+ Switch	L2+ PoE
		with GbE	Switch with	with GbE	Switch with	with GbE	Switch with
		Uplink	GbE Uplink	Uplink	GbE Uplink	Uplink	GbE Uplink
Switch cla	SS	Layer 2+	Layer 2+	Layer 2+	Layer 2+	Layer 2+	Layer 2+
Port Densi	ty						
Total port	count	10	10	28	28	50	50
100/100	0 Mbps	8	8	24	24	44	44
Gigabit (RJ-45/		2	2	4	4	4	4
Gigabit	SFP	-	-	-	-	2	2
PoE							
802.3at Po	E ports	-	8	-	24	-	48
Total PoE	oudget (watts)	-	180	-	375	-	375
Performan	ice						
Switching	capacity (Gbps)	20	20	56	56	100	100
Forwarding	g rate (Mpps)	15	15	42	42	74	74
Packet but	ffer (byte)	1.5 M	1.5 M	1.5 M	1.5 M	1.5 M	1.5 M
MAC addre	ess table	16 K	16 K	16 K	16 K	16 K	16 K
Flash/RAM	1 (MB)	32/256	32/256	32/256	32/256	32/256	32/256
Power							
Input		100 - 240 V AC, 50/60 Hz	100 - 240 V AC, 50/60 Hz	100 - 240 V AC, 50/60 Hz	100 - 240 V AC, 50/60 Hz	100 - 240 V AC, 50/60 Hz	100 - 240 V AC, 50/60 Hz
Max. powe (watt)	r consumption	11	210.8	22.5	463.5	36.9	474.3
Physical S	pecifications						
Item	Dimensions	267 x 162 x	267 x 162 x	441 x 131 x	441 x 270 x	440 x 200 x	441 x 270 x
	(WxDxH)	44/	44/	44/	44/	44.5/	44/
	(mm/in.)	10.51 x 6.38 x 1.73	10.51 x 6.38 x 1.73	17.36 x 5.16 x 1.73	17.36 x 10.63 x 1.73	17.32 x 7.87 x 1.75	17.36 x 10.63 x 1.73
	Weight (kg/lb.)	1.3/2.87	1.8/3.97	2.2/4.85	3.8/8.38	2.9/6.39	4.1/9.04
Packing	Dimensions	375 x 235 x	375 x 235 x	558 x 214 x	616 x 355 x	496 x 289 x	616 x 355 x
	(WxDxH)	61/	61/	79/	107/	90/	407/
	(-	107/ 04.05 x 10.08 x
	(mm/in.)	14.76 x 9.25 x	14.76 x 9.25 x	21.97 x 8.43 x	24.25 x 13.98 x	19.53 x 11.38 x	24.25 x 13.98 x
					24.25 x 13.98 x 4.21	-	24.25 x 13.98 x 4.21
Included a	Weight (kg/lb.)	14.76 x 9.25 x 2.4	14.76 x 9.25 x 2.4	21.97 x 8.43 x 3.11	24.25 x 13.98 x	19.53 x 11.38 x 3.54	24.25 x 13.98 x
Included a	Weight (kg/lb.)	14.76 x 9.25 x 2.4 2.21/4.87	14.76 x 9.25 x 2.4 2.7/5.95	21.97 x 8.43 x 3.11 2.91/6.42	24.25 x 13.98 x 4.21 4.97/10.96	19.53 x 11.38 x 3.54 3.97/8.75	24.25 x 13.98 x 4.21 5.25/11.57
Included a	Weight (kg/lb.)	14.76 x 9.25 x 2.4 2.21/4.87 • Power cord • Wall-mount kit	14.76 x 9.25 x 2.4 2.7/5.95 • Power cord • Wall-mount kit	21.97 x 8.43 x 3.11 2.91/6.42 • Power cord	24.25 x 13.98 x 4.21 4.97/10.96 • Power cord	19.53 x 11.38 x 3.54 3.97/8.75 • Power cord	24.25 x 13.98 x 4.21 5.25/11.57 • Power cord
Included a	Weight (kg/lb.)	14.76 x 9.25 x 2.4 2.21/4.87 • Power cord • Wall-mount kit • Rack	14.76 x 9.25 x 2.4 2.7/5.95 • Power cord • Wall-mount kit • Rack	21.97 x 8.43 x 3.11 2.91/6.42 • Power cord • Rack	24.25 x 13.98 x 4.21 4.97/10.96 • Power cord • Rack	19.53 x 11.38 x 3.54 3.97/8.75 • Power cord • Rack	24.25 x 13.98 x 4.21 5.25/11.57 • Power cord • Rack
	Weight (kg/lb.) ccessories	14.76 x 9.25 x 2.4 2.21/4.87 • Power cord • Wall-mount kit	14.76 x 9.25 x 2.4 2.7/5.95 • Power cord • Wall-mount kit	21.97 x 8.43 x 3.11 2.91/6.42 • Power cord • Rack	24.25 x 13.98 x 4.21 4.97/10.96 • Power cord • Rack	19.53 x 11.38 x 3.54 3.97/8.75 • Power cord • Rack	24.25 x 13.98 x 4.21 5.25/11.57 • Power cord • Rack
Green Feat	Weight (kg/lb.) ccessories	14.76 x 9.25 x 2.4 2.21/4.87 • Power cord • Wall-mount kit • Rack mounting kit	14.76 x 9.25 x 2.4 2.7/5.95 • Power cord • Wall-mount kit • Rack mounting kit	21.97 x 8.43 x 3.11 2.91/6.42 • Power cord • Rack mounting kit	24.25 x 13.98 x 4.21 4.97/10.96 • Power cord • Rack mounting kit	19.53 x 11.38 x 3.54 3.97/8.75 • Power cord • Rack	24.25 x 13.98 x 4.21 5.25/11.57 • Power cord • Rack mounting kit
Green Feat Fanless	Weight (kg/lb.) ccessories tures	14.76 x 9.25 x 2.4 2.21/4.87 • Power cord • Wall-mount kit • Rack mounting kit	14.76 x 9.25 x 2.4 2.7/5.95 • Power cord • Wall-mount kit • Rack	21.97 x 8.43 x 3.11 2.91/6.42 • Power cord • Rack	24.25 x 13.98 x 4.21 4.97/10.96 • Power cord • Rack	19.53 x 11.38 x 3.54 3.97/8.75 • Power cord • Rack	24.25 x 13.98 x 4.21 5.25/11.57 • Power cord • Rack
Green Feat Fanless Environme	Weight (kg/lb.) ccessories tures	14.76 x 9.25 x 2.4 2.21/4.87 • Power cord • Wall-mount kit • Rack mounting kit Yes	14.76 x 9.25 x 2.4 2.7/5.95 • Power cord • Wall-mount kit • Rack mounting kit	21.97 x 8.43 x 3.11 2.91/6.42 • Power cord • Rack mounting kit	24.25 x 13.98 x 4.21 4.97/10.96 • Power cord • Rack mounting kit	19.53 x 11.38 x 3.54 3.97/8.75 • Power cord • Rack	24.25 x 13.98 x 4.21 5.25/11.57 • Power cord • Rack mounting kit
Green Feat Fanless Environme	Weight (kg/lb.) ccessories tures ental Specificatio Temperature	14.76 x 9.25 x 2.4 2.21/4.87 • Power cord • Wall-mount kit • Rack mounting kit Yes o°C to 50°C/32	14.76 x 9.25 x 2.4 2.7/5.95 • Power cord • Wall-mount kit • Rack mounting kit	21.97 x 8.43 x 3.11 2.91/6.42 • Power cord • Rack mounting kit	24.25 x 13.98 x 4.21 4.97/10.96 • Power cord • Rack mounting kit	19.53 x 11.38 x 3.54 3.97/8.75 • Power cord • Rack	24.25 x 13.98 x 4.21 5.25/11.57 • Power cord • Rack mounting kit
Green Feat Fanless Environme Operating	Weight (kg/lb.) ccessories tures ental Specificatio Temperature Humidity	14.76 x 9.25 x 2.4 2.21/4.87 • Power cord • Wall-mount kit • Rack mounting kit Yes ors 0°C to 50°C/32' 10% to 95% (no	14.76 x 9.25 x 2.4 2.7/5.95 • Power cord • Wall-mount kit • Rack mounting kit - 2 F to 122°F	21.97 x 8.43 x 3.11 2.91/6.42 • Power cord • Rack mounting kit	24.25 x 13.98 x 4.21 4.97/10.96 • Power cord • Rack mounting kit	19.53 x 11.38 x 3.54 3.97/8.75 • Power cord • Rack	24.25 x 13.98 x 4.21 5.25/11.57 • Power cord • Rack mounting kit
Green Feat Fanless Environme	Weight (kg/lb.) ccessories tures ental Specificatio Temperature Humidity Temperature	14.76 x 9.25 x 2.4 2.21/4.87 • Power cord • Wall-mount kit • Rack mounting kit Yes ons 0°C to 50°C/32° 10% to 95% (no -40°C to 70°C/-	14.76 x 9.25 x 2.4 2.7/5.95 • Power cord • Wall-mount kit • Rack mounting kit - PF to 122°F n-condensing) •40°F to 158°F	21.97 x 8.43 x 3.11 2.91/6.42 • Power cord • Rack mounting kit	24.25 x 13.98 x 4.21 4.97/10.96 • Power cord • Rack mounting kit	19.53 x 11.38 x 3.54 3.97/8.75 • Power cord • Rack	24.25 x 13.98 x 4.21 5.25/11.57 • Power cord • Rack mounting kit
Green Feat Fanless Environme Operating Storage	Weight (kg/lb.) ccessories tures ental Specificatio Temperature Humidity	14.76 x 9.25 x 2.4 2.21/4.87 • Power cord • Wall-mount kit • Rack mounting kit Yes ons 0°C to 50°C/32° 10% to 95% (no -40°C to 70°C/- 10% to 95% (no	14.76 x 9.25 x 2.4 2.7/5.95 • Power cord • Wall-mount kit • Rack mounting kit - 2 F to 122°F n-condensing) • 40°F to 158°F n-condensing)	21.97 x 8.43 x 3.11 2.91/6.42 • Power cord • Rack mounting kit	24.25 x 13.98 x 4.21 4.97/10.96 • Power cord • Rack mounting kit	19.53 x 11.38 x 3.54 3.97/8.75 • Power cord • Rack mounting kit	24.25 x 13.98 x 4.21 5.25/11.57 • Power cord • Rack mounting kit
Green Feat Fanless Environme Operating Storage MTBF (hr)	Weight (kg/lb.) ccessories tures ental Specificatio Temperature Humidity Temperature Humidity	14.76 x 9.25 x 2.4 2.21/4.87 • Power cord • Wall-mount kit • Rack mounting kit Yes 0°C to 50°C/32° 10% to 95% (no -40°C to 70°C/- 10% to 95% (no 1,213,492	14.76 x 9.25 x 2.4 2.7/5.95 • Power cord • Wall-mount kit • Rack mounting kit - 2 F to 122°F n-condensing) 40°F to 158°F n-condensing) 587,477	21.97 x 8.43 x 3.11 2.91/6.42 • Power cord • Rack mounting kit Yes Yes	24.25 x 13.98 x 4.21 4.97/10.96 • Power cord • Rack mounting kit -	19.53 × 11.38 × 3.54 3.97/8.75 • Power cord • Rack mounting kit	24.25 x 13.98 x 4.21 5.25/11.57 • Power cord • Rack mounting kit
Green Feat Fanless Environme Operating Storage MTBF (hr)	Weight (kg/lb.) ccessories tures tures mtal Specificatio Temperature Humidity Temperature Humidity Spation (BTU/hr)	14.76 x 9.25 x 2.4 2.21/4.87 • Power cord • Wall-mount kit • Rack mounting kit Yes ons 0°C to 50°C/32° 10% to 95% (no -40°C to 70°C/- 10% to 95% (no	14.76 x 9.25 x 2.4 2.7/5.95 • Power cord • Wall-mount kit • Rack mounting kit - 2 F to 122°F n-condensing) • 40°F to 158°F n-condensing)	21.97 x 8.43 x 3.11 2.91/6.42 • Power cord • Rack mounting kit	24.25 x 13.98 x 4.21 4.97/10.96 • Power cord • Rack mounting kit	19.53 x 11.38 x 3.54 3.97/8.75 • Power cord • Rack mounting kit	24.25 x 13.98 x 4.21 5.25/11.57 • Power cord • Rack mounting kit

Features

Standard Compliance

- IEEE 802.3u 100BASE-TX Ethernet*
- IEEE 802.3ab 1000BASE-T Ethernet*
- IEEE 802.3z 1000BASE-X*
- IEEE 802.3af PoE*
- IEEE 802.3at PoE plus*
- IEEE 802.3az EEE*
- IEEE 802.3x flow control
- IEEE 802.1AB LLDP/LLDP-MED*
- IEEE 802.3ad LACP aggregation*
- IEEE 802.1D Spanning Tree Protocol (STP)*
- IEEE 802.1w Rapid Spanning Tree Protocol (RSTP)*
- IEEE 802.1s Multiple Spanning Tree Protocol (MSTP)
- IEEE 802.1Q VLAN tagging
- IEEE 802.1p Class of Service (CoS) prioritization*
- IEEE 802.1X port authentication*

Resilience and Availability

- IEEE 802.1D Spanning Tree Protocol (STP)*
- IEEE 802.1w Rapid Spanning Tree Protocol (RSTP)*
- IEEE 802.1s Multiple Spanning Tree Protocol (MSTP)
- IEEE 802.3ad LACP
- Loop guard*
- Root guard
- BPDU guard
- ErrDisable recovery
- MRSTP (Zyxel Proprietary)
- Dual configuration files
- Dual images*

Traffic Control

- 802.1Q static VLANs*/dynamic VLANs: 1 K/4 K
- Port-based VLAN
- Protocol-based VLAN
- IP subnet-based VLAN
- MAC-based VLAN
- Private VLAN
- Voice VLAN*
- Vendor ID based VLAN*
- VLAN ingress filtering
- LACP algorithm of source/ destination IP or MAC
- GVRP
- L2PT

Security

- Port security*
- Layer 2 MAC filtering

Datasheet GS2220 Series

- Layer 3 IP filtering
- Layer 4 TCP/UDP socket filtering
- Static MAC forwarding
- Multiple RADIUS servers*
- Multiple TACACS+ servers
 New for V4.70 Compound
- authentication
- 802.1x VLAN and 802.1p assignment by RADIUS
- Login authentication by RADIUS
- Login authentication by TACACS+
- TACACS+ accounting
- RADIUS accounting
- Authorization on RADIUS
- Authorization on TACACS+
- SSH v2
- SSL
- MAC freeze
- DHCP snooping IPv4
- DHCP snooping IPv6
- ARP inspection
- Static IP-MAC-Port binding
- Policy-based security filtering
- Port isolation
- \bullet IP source guard (IPv4/IPv6)
- MAC search*
- Guest VLAN*
- ACL packet filtering (IPv4/IPv6)
- CPU protection
- Interface related trap enable disable (by port)
- MAC-based authentication per VLAN

Quality of Service (QoS)

- No. of hardware queues per port: 8*
- Storm control and event log: Broadcast, multicast, unknown unicast (DLF)*
- Port-based rate limiting* (ingress/ egress)
- Rate limiting per IP/TCP/UDP per port
- Policy-based rate limiting
- 802.3x flow control
- 802.1p Class of Service (SPQ, WFQ, WRR, hybrid-SPQ combination capable)
- DiffServ (DSCP)

Layer 2 Multicast

- L2 multicast*
- IGMP snooping (v1, v2, v3)*
- IGMP snooping fast leave*
- Configurable IGMP snooping timer and priority*

6

- IGMP snooping statistics*
- IGMP throttling*
- MVR support

- IGMP filtering*
- IGMP snooping immediate leave*
- IGMP proxy mode & snooping mode selection*

• Cloud support on V4.70 IEEE 802.1AB

• Support NebulaFlex Pro for Cloud

• IPv6 over Ethernet (RFC 2464)

• IPv6 addressing architecture (RFC

• Minimum path MTU size of 1280 (RFC

• Encapsulation for maximum PMTU

• Neighbor discovery (RFC 4861)

• Cloud management by Nebula

• New for V4.70 Networked AV mode

Management through Web interface,

• Remote firmware upgrade by FTP/

• Configuration saving and retrieving*

• Default DHCP client mode*

Device Management

Console, Telnet, SNMP

• Multiple logins supported

• MLD snooping

Manageability

- SNMP v1, v2c, v3
- SNMP trap group
- RMON (1, 2, 3, 9)

• IEEE 802.1AB LLDP

LLDP-MED*

Custom default

Management

4291)

5095)

of 1500

DHCPv6 relay

Control Center*

by Web Interface

Zyxel iStacking[™]

• Web interface

Web/TFTP

Configure clone*

Multilevel CLI

• CLI (Cisco-like)

• DHCP client IPv4*

• DHCP client IPv6

• DHCP option 82

• DHCP relay per VLAN

DHCP Relay MAC Proxy

Syslog (IPv4/IPv6)

Display port utilization*

IPv6 Management

• Dual stack (RFC 4213)

• ICMPv6 (RFC 4443)

• Path MTU (RFC 1981)

Syslog*

ICMP echo/echo reply

- Daylight saving*
- DHCP relay MAC proxy
- New for V4.70 DHCP server guard
- NTP supports IPv4/IPv6
- Port mirroring*
- RS-232 out-of-band console port
- Scheduled PoE*
- PoE default consumption mode*
- Restore to last custom default
- New for V4.70 Auto PD Recovery

MIB

- Zyxel new private MIB
- RFC 1066 TCP/IP-based MIB
- RFC 1213, 1157 SNMPv2c/v3 MIB
- RFC 1493 bridge MIB
- RFC 1643 Ethernet MIB
- RFC 1757 RMON group 1, 2, 3, 9
- RFC 2011, 2012, 2013 SNMPv2 MIB
- RFC 2233 SMIv2 MIB
- RFC 2358 Ethernet-like MIB
- RFC 2674 bridge MIB extension
- RFC 2819, 2925 remote management MIB
- RFC 3621 power Ethernet MIB
- RFC 4022 management information base for transmission control protocol

- RFC 4113 management information base for user datagram protocol
- RFC 4292 IP forwarding table MIB
- RFC 4293 Management Information Base (MIB) for IP
- Cable diagnostic MIB

Certifications Safety

- Safety
 - LVD
 - BSMI
- EMC
 - FCC Part 15 (Class A)
 - CE EMC (Class A)
 - BSMI ENC
- RoHS
 - Level A

Zyxel One Network

ZON Utility*

- Discovery of Zyxel switches, APs and gateways
- Centralized and batch
 - configurations
 - IP configuration
 - IP renew
 - Device factory reset
 - Device reboot

- Device locating
- Web GUI access
- Password configuration
- One-click quick association with Zyxel AP Configurator (ZAC)
- Automatic detection of the latest firmware
- Displays device serial number and hardware version
- Cloud mode on/off option for Hybrid series devices

Smart Connect

- Discover neighboring devices
- One-click remote management access to the neighboring Zyxel devices
- Reset neighboring devices remotely to factory defaults
- Power cycle neighboring powered devices (PoE switches only)

Warranty

- Limited life-time warranty**
- * Cloud and standalone modes supported features
- ** Warranty terms, service availability, and service response times may vary from country or region to country or region

Accessories

Transceivers (Optional)

Model	Speed	Connector	Wavelength	Max. Distance	DDMI
SFP-1000T	Gigabit	RJ-45	-	0.1 km (109 yd)	-
SFP-SX-D	Gigabit	LC	850 nm	0.55 km (601 yd)	Yes
SFP-SX-E	Gigabit	LC	850 nm	0.55 km (601 yd)	Yes
SFP-LX-10-D	Gigabit	LC	1310 nm	10 km (10936 yd)	Yes
SFP-LX-10-E	Gigabit	LC	1310 nm	10 km (10936 yd)	Yes
SFP-LHX1310-40-D	Gigabit	LC	1310 nm	40 km (43744 yd)	Yes
SFP-ZX-80-D	Gigabit	LC	1550 nm	80 km (87488 yd)	Yes
SFP-BX1310-10-D	Gigabit	LC	1310 nm (Tx) 1490 nm (Rx)	10 km (10936 yd)	Yes
SFP-BX1310-E	Gigabit	LC	1310 nm (Tx) 1550 nm (Rx)	20 km (21872 yd)	Yes
SFP-BX1490-10-D	Gigabit	LC	1490 nm (Tx) 1310 nm (Rx)	10 km (10936 yd)	Yes
SFP-BX1550-E	Gigabit	LC/SC	1550 nm (Tx) 1310 nm (Rx)	20 km (21872 yd)	Yes

For more product information, visit us on the web at www.zyxel.com

Copyright @ 2021 Zyxel and/or its affiliates. All rights reserved. All specifications are subject to change without notice.



